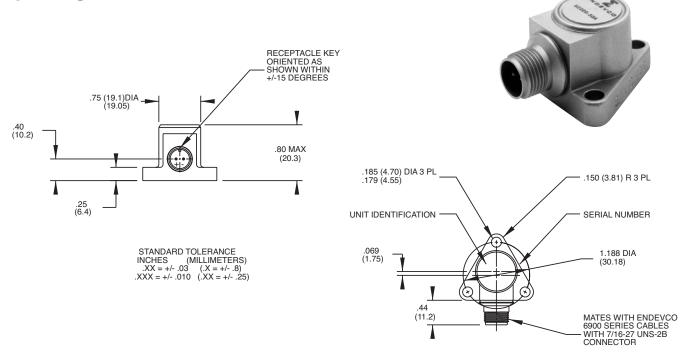


Piezoelectric accelerometer

6222S



Key features

- High-temperature operation (+260°C)
- Balanced differential output
- Ground-isolated
- Requires no external power
- Gas-turbine testing

Description

The Endevco® model 6222S series of piezoelectric accelerometers is designed for vibration measurement of gas-turbine engines used in aircraft and industrial applications. The unit features high sensitivity in a low profile package with a ruggedized connector and standard ARINC 3-point mounting. The 6222S is designed for continuous operation to +500°F (260°C) with long Mean Time Between Failure (MTBF). The accelerometer is a self-generating device that requires no external power for operation.

The 6222S features Endevco's Isoshear® construction, which results in an accelerometer with low transient-temperature and base-strain outputs, high mounted resonance, and high operating temperature. The 6222S provides a balanced differential output which is isolated from case ground. The 6222S is available in standard ranges of 20, 50 and 100 pC/g, and is designed to be used with Endevco's 6917 series of shielded cable assemblies

Endevco signal conditioner models 6634C and 2777A are recommended for use with this differential output, high-impedance accelerometer.





Piezoelectric accelerometer | Model 6222S

The following performance specifications are typical values and taken at +75°F (+24°C), referenced at 100 Hz and conform to ISA-RP-37.2 (1-64) unless otherwise noted. Calibration data, traceable to National Institute of Standards and Technology (NIST), is supplied.

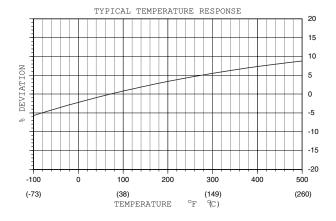
Dynamic characteristics		-20A	-50A	-100A
Charge sensitivity ±5%	pC/g	20	50	100
Frequency response	p=/9		typical amplitude response	100
Resonance frequency [1]	kHz	45	28	28
Amplitude response [2]	KIIZ	43	20	20
±5%	Hz	1 to 9,000	1 to 6,000	1 to 6,000
±1dB	Hz	1 to 12,000	1 to 9,000	1 to 9,000
Temperature response		1 to 12,000	See typical curve	1 10 7,000
Transverse sensitivity, max	%	3		
Amplitude linearity	%	1/625 g	1/250 g	1/200 g
Up to vibration limit	76	1/023 g	1/230 g	1/200 g
Electrical characteristics				
			40	
Resistance (Between pins) [4]	GΩ		≥10	
At +500°F (+260°C)	ΜΩ		≥50	
Isolation (Pin to case)	GΩ		≥10	
At +500°F (+260°C)	MΩ		≥50	
Capacitance	pF	2,800	2,800	12,200
Either signal pin to case	pF		≤30	
Unbalance between pins	pF		≤2	
Grounding		Signal r	eturn isolated from case	
Environmental characteristics				
Temperature range	range -65 to +500°F (-54°C to +260°C)			
Humidity			Hermetically sealed	
Sinusoidal vibration limit	g pk	2,000	1,000	500
Shock limit	g pk	4,000	2,000	1,000
Base strain sensitivity	equiv g pk /µ strain	0.1	0.4	0.2
Thermal transient sensitivity	equiv. g pk /°F (/°C)	0.020 (0.036)	0.010 (0.018)	0.005 (0.009)
Physical characteristics	<u> </u>			
Dimensions			See outline drawing	
Weight	gm (oz)		60 (2.1) max	
Case material	5		Stainless steel	
Connector [3]		Two pin 7/16-27 UNS receptacle		
Mounting torque				
EH621 cap screws	lbf-in (Nm)		14 (1.6)	
10-32 stud	lbf-in (Nm)		18 (2)	
Calibration data			· ·	
Charge sensitivity	pc/g			
Charge frequency response	P 9			
6222S-20A	%		50 to 9000 Hz	
556,	dB	on	100 Hz through resonance	
42225 EOA / 100A	%	70	50 to 6000 Hz	
62225-50Δ/-100Δ			JU LU UUUU I IZ	
6222S-50A/-100A		0.3		
6222S-50A/-100A Maximum transverse sensitivity	dB %	60	000 Hz through resonance	

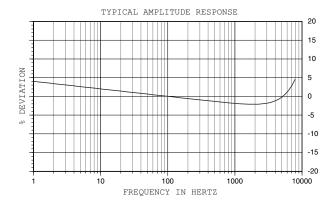
Piezoelectric accelerometer | Model 6222S

Accessories				
Product	Description	62225		
EH621	8-32 UNC x 0.5 inch socket head bolt, 3x	Included		
6917B-XXX	Low noise, twisted pair cable assembly, ETFE Jacket, 7/16-27 (2 pin socket) to pigtail	Optional		
6917D-XXX	Low noise, twisted pair cable assembly, ETFE Jacket, 7/16-27 (2 pin socket) to pigtail, Viton Boot	Optional		
6634C-XXX	1-channel, benchtop, PE/Diff PE/IEPE Vibration Amplifier,	Optional		
2777A-XX-YY	Diff. Remote Charge Convertor	Optional		

Notes

- 1. Cover resonance at approximately 23 kHz, case resonance at approxiamtely 35 kHz.
- 2. Low-end amplitude response is a function of the associated electronics.
- 3. Prolonged exposure at maximum temperature may decrease the return to room temperature resistance to as low as 500 M Ω , but will not degrade the overall performance of the unit. All units are processed to initially meet 10 G Ω at room temperature.
- 4. Maintain high levels of precision and accuracy using Endevco's factory calibration services. Call Endevco's inside sales force at 866-ENDEVCO for recommended intervals, pricing and turn-around time for these services as well as for quotations on our standard products.







endevco.com | sales@endevco.com | 866 363 3826