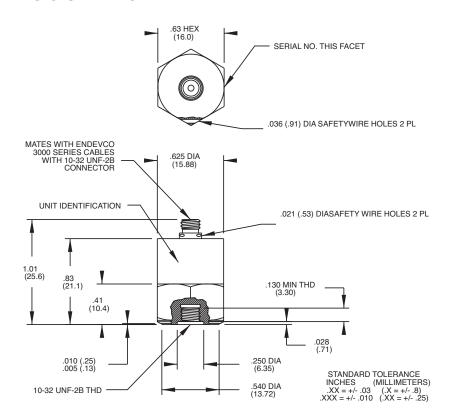


Piezoelectric accelerometer Model 7704A





Key features

- High temperature operation up to +550°F (+288°C)
- Hermetically sealed
- Ground isolated
- Top connector
- Radiation tested to 10⁸ rads

Description

Model 7704A-XXXX Isoshear piezoelectric accelerometer is designed for general vibration measurement on structures and objects. The Isoshear design is extremely stable and insensitive to such environmental inputs as base bending and thermal transients. This accelerometer has been tested in a radiation environment up to 108 rads without performance degradation. It is also capable of accurate vibration measurement up to +550°F (+288°C). This unit is hermetically sealed against external contamination. The accelerometer is a self-generating device that requires no external power source for operation.

7704A-XXXX features Endevco's Piezite® Type P-8 crystal element, operating in shear mode. Signal ground is isolated from the outer case of the unit. The accelerometer features a 10-32 top-connector. A low-noise coaxial cable is supplied for error-free operation. The model number suffix indicates acceleration sensitivity in pC/g; i.e., 7704A-100 features output sensitivity of 100 pC/g.



Piezoelectric accelerometer | Model 7704A

The following performance specifications conform to ISA-RP-37.2 (1964) and are typical values, referenced at +75°F (+24°C) and 100 Hz, unless otherwise noted. Calibration data, traceable to National Institute of Standards and Technology (NIST), is supplied.

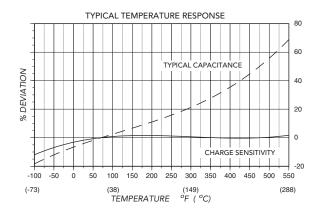
Specifications				
Dynamic characteristics	Units	-50	-100	
•	Onits	-50	-100	
Charge sensitivity		50	100	
Typical	pC/g	50 45	100 90	
Minimum	pC/g			
Frequency response [4]	1.11-		nplitude response	
Resonance frequency	kHz	26	20	
Amplitude response ±5%	Hz	1 + - 6 000	1 +- E 000	
±3 % ±1 dB (ref.)	Hz	1 to 6,000 1 to 9,000	1 to 5,000 1 to 8,000	
Temperature response	ΠZ	-		
Transverse sensitivity	%	See typical curve < 3		
Amplitude linearity	%	1/250 g	1/125 g	
Up to vibration limit	/0	1/250 g	1/125 g	
op to vibration limit				
Ouput characteristics				
Output polarity		Acceleration directed into base of unit generates positive output at the center socket of receptacle		
Resistance [2]	GΩ		< 10	
Isolation	GΩ		< 1 2800	
Capacitance	pF			
Grounding		Signal return iso	olated from case	
Environmental characteristics				
Temperature range		-67°F to +550°F	- (-55°C to +288°C)	
Humidity			cally sealed	
Sinusoidal vibration	g pk	2,000	1,000	
Shock limit [3]	g pk	10,000	5,000	
Base strain sensitivity at 250 µstrain	eq. g pk/µstrain	0.0016	0.0008	
Electromagnetic sensitivity	eq. g rms/gauss	0.0002	0.0002	
Thermal transient sensitivity	eq. g/°F (/ °C)	0.004	0.003	
Radiation				
Integrated Gamma Flux	rad	Up to 10 ⁸		
Thermal transient sensitivity	N/cm ²		to 10 ¹⁰	
-		•		
Physical characteristics				
Dimensions		See outline drawing		
Weight	oz (gm)	0.9 (25) 1.0 (29)		
Case material		Stainless steel		
Connector		Coaxial receptacle with 10-32 UNF threads esigned to mate with		
			l 3000 series cable	
Mounting Torque	lbf-in (Nm)	1	8 (2)	
Calibration data				
Supplied				
Charge sensitivity	pC/g			
Capacitance	pF			
Maximum travsverse sensitivity	%			
Charge frequency response	%	20 Hz to 6 kHz	20 Hz to 5 kHz	
30 moduloney rouponide	dB	6 kHz thru	5 kHz thru	
	45	resonance	resonance	

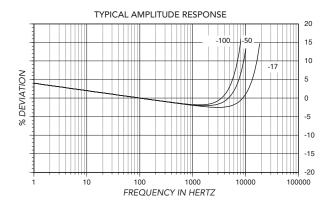
Piezoelectric accelerometer | Model 7704A

Accessories					
Product	Description	7704A	7704A-R		
3090C-120	Cable assembly, 10 ft	Included	Optional		
2981-12	Mounting stud, 10-32 to 10-32	Included	Included		
EM464	Hex key wrench	Included	Optional		
2981-4	Mounting stud, 10-32 to m5	Optional	Optional		
2981-3	Mounting stud, 10-32 to 10-32	Optional	Optional		
2771C	In-line charge converter	Optional	Optional		
2950	Triaxial mounting block	Optional	Optional		

Notes

- 1. Low-end response of the transducer is a function of its associated electronics.
- 2. Prolonged exposure at maximum temperature may decrease the return to room temperature resistance to as low as 25 MΩ but will not degrade the overall performance of the unit. All units are processed to initially meet 10 G Ω at room temperature.
- 3. Short duration shock pulses, such as those generated by metal-to-metal impact, may excite transducer resonance and cause linearity errors. Read TP290 for more details.
- 4. Maintain high levels of precision and accuracy using Endevco's factory calibration services. Call Endevco's inside sales force at 866-ENDEVCO for recommended intervals, pricing and turn-around time for these services as well as for quotations on our standard products.





10869 NC Highway 903, Halifax, NC 27839 USA

ENDEVCO AN AMPHENOL COMPANY

endevco.com | sales@endevco.com | 866 363 3826

© 2023 PCB Piezotronics - all rights reserved. PCB Piezotronics is a wholly-owned subsidiary of Amphenol Corooration. Endevco is an assumed name of PCB Piezotronics of North Carolina. Inc., which is a wholly-owned subsidiary of PCB Piezotronics Inc. Accumetrics, Inc. and The Modal Shop, Inc. are wholly-owned subsidiaries of PCB Piezotronics, Inc. Modal Shop, Inc. are wholly-owned subsidiaries of PCB Piezotronics, Inc. Modal Shop, Inc. are wholly-owned subsidiaries of PCB Piezotronics, Inc. Modal Shop, Inc. are wholly-owned subsidiaries of PCB Piezotronics, Inc. Modal Shop, Inc. are wholly-owned subsidiaries of PCB Piezotronics, Inc. Modal Shop, Inc. are wholly-owned subsidiaries of PCB Piezotronics, Inc. Modal Shop, Inc. Except for any third party marks for which attribution is provided herein, the company names and product names used in this document may be the registered trademarks or unregistered trademarks of PCB Piezotronics, Inc., PCB Piezotronics of North Carolina, Inc. (d/b/a Endevco), The Modal Shop, Inc. or Accumetrics, Inc. Detailed trademark ownership information is available at www.pcb.com/trademarkownership.